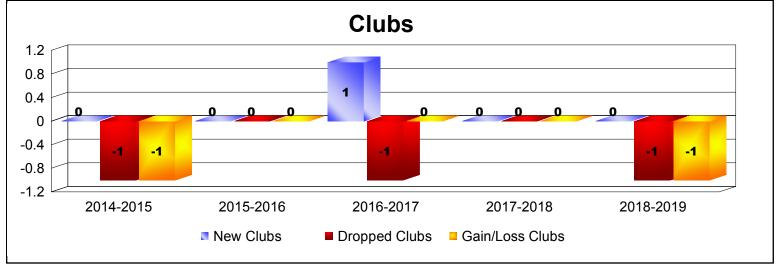
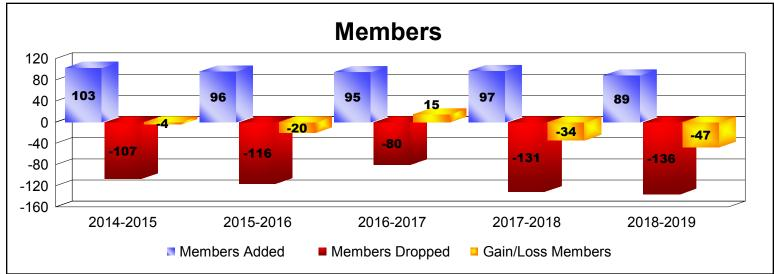
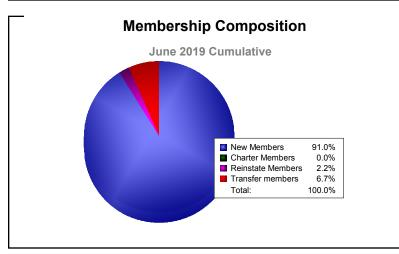
District 14 B

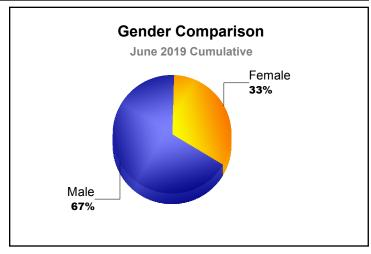
As of June 2019 Cumulative

Year	New Clubs	Dropped Clubs	Gain/ Loss Clubs	New Members	Charter Members	Reinstate Members	Transfer Members	Total Member Added	Total Members Dropped	Gain/ Loss Members
2014-2015	0	-1	-1	95	0	2	6	103	-107	-4
2015-2016	0	0	0	84	0	4	8	96	-116	-20
2016-2017	1	-1	0	63	20	4	8	95	-80	15
2017-2018	0	0	0	87	1	5	4	97	-131	-34
2018-2019	0	-1	-1	81	0	2	6	89	-136	-47
Average	0	-1	0	82	4	3	6	96	-114	-18









MBR0065 Page 1 of 1 10/3/2019 3:11:16PM